EZ-Adapter Ex

ICY DOCK









Scan the QR code for more product information


Copyright © ICY DOCK International. All Rights Reserved. 6502851 VER 2.0



Package Contents • Packungsinhalt • Contenu • Contenido del paquete ● 包装について ● 包裝說明 ● 包装说明 MB931U-1VB









Power Adapter





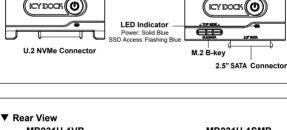


Información del dispositivo ● 本体説明 ● 機體說明 ● 机体说明

Device Information • Geräteinformationen • Informations dispositif

Front View MB931U-1VB MB031U-1SMB

KCY DOCK (O)





DC 12V Power Port

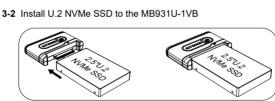
3-3 Turn on the device




<u>____</u>

USB Typc C

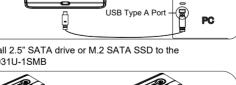
USB Type C or A Port



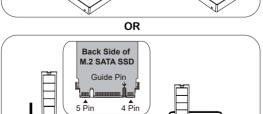


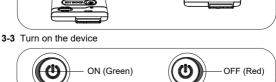
3-1 Connect the USB cable

MB031U-1SMB



3-2 Install 2.5" SATA drive or M.2 SATA SSD to the MB031U-1SMB





- - Note:
 - 1. If you install both M.2 and 2.5" hard drive simultaneously, the system will detect M.2 hard drive only.

 2. Make sure to turn off the device before install/remove the SSD/drive



For the warranty information, please visit www.icydock.com/warranty.php